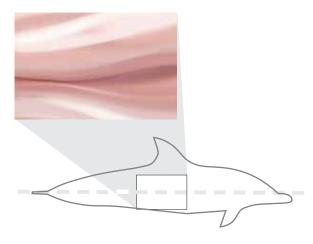


#### THE BABY PATTERN



#### **AMAZON RIVER DOLPHIN**

As its name suggests, the dolphin is mostly found in the Amazon Basin, but it also inhabits the Madeira River in Bovilia as well as the Orinoco basin in Venezuela. Because of its distinct colour it is commonly known as the pink-river dophin. With a minimum length of 8.5 feet, it is the largest of the river dolphins.



Dolphin Baby is our range of intelligently designed nappy-change units, available in plastic or stainless to match other washroom fittings, and either recessed or surface-mounted

Super-robust construction with and covered by Dolphin's no-quibble guarantee, Dolphin Baby units are exactly what you need when it's time for a change.

CASE STUDY	2
COLLECTION	4
PRODUCT CATEGORIES	
PLASTIC TABLES	6
STAINLESS STEEL TABLES	11
FOLDING SEATS	14
ACCESSORIES	15

FOR FULL TECHNICAL DETAILS SEE DOLPHINSOLUTIONS.CO.UK

# **CASE STUDY**


SIEMENS SUSTAINABILITY CENTRE LONDON, UK

The BC100SSC-R was chosen for all the nappy changing facilities throughout this building.

Due to its innovative architecture and technology the Crystal is one of the world's most sustainable buildings, achieving Outstanding BREEAM accreditation and Platinum LEED accreditation – the most stringent standards for sustainable design and construction.

Designed by award winning architects Wilkinson Eyre, this iconic sustainable building draws inspiration from the many sides of a crystal. The external shape of the building creates unique internal spaces, including an auditorium, conference facilities, meeting rooms and office spaces.

With its waterside location on London's Royal Docks, the Crystal architecture provides a striking contrast to the surrounding skyline, the O2 Arena, Canary Wharf and the Emirates Airline Cable Car that passes by.



#### FEATURED PRODUCTS



BC100SSC-R



2

# THE PRESTIGE DOCM COLLECTION





## COLLECTION CURATED BY CHRIS BEATTIE

Changing areas need to look simple and be just as easy to

These stainless steel towel dispensers and baby changing tables complement each other, along with a stainless steel under-counter round bin on wheels. Bright colouring and lighting makes it an interesting area to change your baby.

A stylish 'no touch' sensor tap was chosen for hygiene in this room and we have included a chrome plated waste trap to finish the design off.

### FEATURED PRODUCTS



DP7504



DP3111

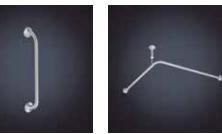














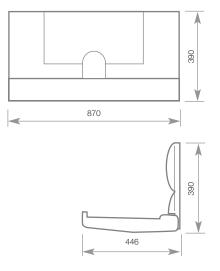




DP600200 DP600300 DP680100 BC100SS-SM **DP640** 



## BCIOOEH DOLPHIN HORIZONTAL NAPPY CHANGING UNIT



390 MM HEIGHT

870 MM WIDTH

100 MM PROJECTION CLOSED 446 MM PROJECTION OPEN

> Easy to clean, high density polyethylene which inhibits bacterial growth

> Pneumatic gas shock mechanism to ensure smooth and safe opening and closing

Clean design fits virtually all decors and is excellent for cost conscious customers

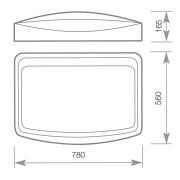
 $\rightarrow$   $\;$  The unit meets all of the standards of EN 12221:2008+A1:2013 (minus clause 4.1)

> The unit has passed the ASTM F2285 test standards for a child at 50 pounds/22.7 kg

This product is warrantied against manufacturing defects for a period of 5 years

**BC100-BM2** DOLPHIN COUNTERTOP NAPPY CHANGING UNIT **BCI00-BQS** DOLPHIN CHILD SAFETY SEAT





165 MM HEIGHT 780 MM WIDTH 560 MM PROJECTION

305 343

> 387 MM HEIGHT 305 MM WIDTH

95 MM PROJECTION CLOSED 343 MM PROJECTION OPEN

bacterial growth Pneumatic gas shock mechanism to ensure smooth

Easy to clean, high density polyethylene which inhibits

and safe opening and closing Offering a narrower footprint, the vertical model allows for mounting in smaller spaces

489

789 MM HEIGHT 489 MM WIDTH

102 MM PROJECTION CLOSED 814 MM PROJECTION OPEN

814

- The unit has passed the ASTM F2285 test standards for a child at 50 pounds/22.7 kg
- This product is warrantied against manufacturing defects for a period of 5 years

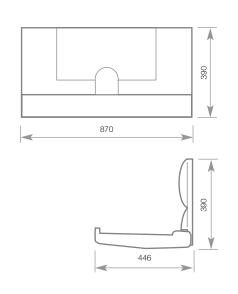
- > One piece, white polyethylene construction ensures a very hygienic surface
- > Easy fit system for fast installation
- > Extra deep barriers eliminate any need for straps reducing maintenance and inspection
- > Fully Compliant with BS EN 12221: 2008

- > Supports static load of 36.3kg
- > Moulded white polyethylene construction
- Keeps child safely off washroom floor
- Can be used as a high chair to save on floor space
- This product is warrantied against manufacturing defects for a period of 5 years



PLASTIC TABLES PLASTIC TABLES





390 MM HEIGHT

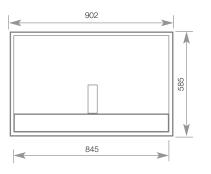
870 MM WIDTH

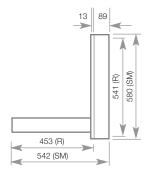
100 MM PROJECTION CLOSED

446 MM PROJECTION OPEN

- > Easy to clean, high density polyethylene which inhibits bacterial growth
- Pneumatic gas shock mechanism to ensure smooth and safe opening and closing
- Brushed 304 stainless steel shell delivers upscale appearance for high-end facilities at an economical cost
- > The unit meets all of the standards of EN 12221:2008+A1:2013 (minus clause 4.1)
- > The unit has passed the ASTM F2285 test standards for a child at 50 pounds/22.7 kg
- > This product is warrantied against manufacturing defects for a period of 5 years







#### SURFACE MOUNTED VERSION

#### BC100SS-SM

595 MM HEIGHT

902 MM WIDTH

102 MM PROJECTION CLOSED

542 MM PROJECTION OPEN

#### RECESSED VERSION

# BC100SS-R

595 MM HEIGHT

902 MM WIDTH

13 MM PROJECTION CLOSED

453 MM PROJECTION OPEN

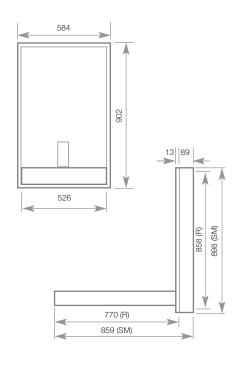
### RECESS DIMENSIONS

H 552 x W 876 x D95 mm

- > Supports a static load of 181kg
- > Entire body is 16 gauge, type 304 brushed stainless steel providing maximum durability – can be used in high use areas
- > Both recessed and surface-mounted options available
- > Concealed pneumatic control cylinder provides smooth opening/closing
- This product is warrantied against manufacturing defects for a period of 5 years.

STAINLESS STEEL TABLES II





#### SURFACE MOUNTED VERSION

#### BC100SSV-SM

902 MM HEIGHT 584 MM WIDTH

102 MM PROJECTION CLOSED 859 MM PROJECTION OPEN

#### RECESSED VERSION

#### BC100SSV-R

902 MM HEIGHT 584 MM WIDTH

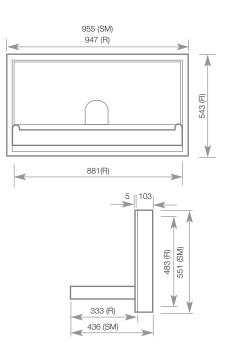
13 MM PROJECTION CLOSED
770 MM PROJECTION OPEN

#### RECESS DIMENSIONS

H 867 x W 552 x D95 mm

- > Supports a static load of 181kg
- Entire body is 16 gauge, type 304 brushed stainless steel providing maximum durability – can be used in high use areas.
- Both recessed and surface-mounted options available
- Concealed pneumatic control cylinder provides smooth opening/closing
- > This product is warrantied against manufacturing defects for a period of 5 years.





#### SURFACE MOUNTED VERSION

#### BC100SSC-SM

551 MM HEIGHT 955 MM WIDTH

108 MM PROJECTION CLOSED

436 MM PROJECTION OPEN

#### RECESSED VERSION

# BC100SSC-R

435 MM HEIGHT 947 MM WIDTH

5 MM PROJECTION CLOSED
333 MM PROJECTION OPEN

#### RECESS DIMENSIONS

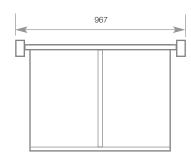
H 499 x W 905 x D108 mm

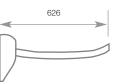
- > Polyethylene body with 304 brushed stainless steel encasement
- > Both wall-recessed and surface-mounted options available
- Recessed unit only protrudes 345mm when open
- > Other features as **BC100-EH**
- > Delivers an upscale appearance for high finish facilities
- This product is warrantied against manufacturing defects for a period of 5 years.

STAINLESS STEEL TABLES STEEL TABLES

#### BC100-ES DOLPHIN TITAN CHANGING UNIT AND LINER ROLL DISPENSER







#### BCI01-ES

967 MM WIDTH

626 MM PROJECTION OPEN
105 MM PROJECTION CLOSED

#### BCI01-PRD

110 mm HEIGHT 794 mm WIDTH

- > Carrying capacity of more than 400kg
- An alternative design embodying strength, safety and hygiene in a robust construction
- Ideal for use in public toilets, washrooms or any area particularly vulnerable to vandalism
- > Optional liner roll dispenser above the table
- > Pneumatic shock absorbers, facilitating smooth and noiseless operation
- > Offers your customers a unique service and optimum safety
- > Hygienic and a customer-friendly solution

#### BC103NLB DOLPHIN NAPPY DISPOSAL BIN



740 MM HEIGHT 410 MM WIDTH 410 MM PROJECTION

- Moulded polyethylene construction
- > Available in either white or grey
- > 65 litre capacity
- > Airtight top fitting
- > Takes clinical waste sacks BC 056-CWR
- > Chuted lid for discretion and maximum hygiene

#### BCIOIPR DOLPHIN LINER ROLL



- > Liner roll to go with **BCI01PRD**
- > Pack of 6 rolls
- > Hygienic and a customer-friendly solution

# BC5463-04 DOLPHIN STAINLESS STEEL BABY CHANGE SIGN



76 MM DIAMETER
2 MM PROJECTION

> Quality signage in satin stainless steel

#### **BC036-LCR** DOLPHIN CHANGER LINERS



- Soft, absorbant sanitary liners with plastic waterproof lining
- Maximise hygiene by catching accidental spills and protect babies from previous users
- > 500 liners per pack

14 FOLDING SEATS ACCESSORIES 15



Dolphin Solutions Ltd Southpoint, Compass Park, Junction Road Bodiam, TN32 5BS, United Kingdom T +44 (0)1424 202 224 info@dolphinsolutions.co.uk dolphinsolutions.co.uk

© Dolphin Solutions Ltd