




THE EXCEL PATTERN



ROUGH TOOTHED DOLPHIN

At home in deep warm and tropical waters world-wide. First discovered by French zoologist Georges Cuvier in 1833. The Genus Name, Tena is derived from the Greek word for 'narrow'. This is a reference to the dolphin's beak, its most distinct characteristic aside from the roughened texture of it's teeth.

Dolphin Excel is a family of washroom dispensers, from the leaders in the field, that marries clean modern design with robust functional elegance.

Designed and manufactured here in the UK, every dispenser in the range is intelligently user-friendly: a pleasure to use, and easy to refill - with a simple inconspicuous locking mechanism, and clear viewing windows for at-a-glance checking of consumable levels.

Tough yet stylish ABS construction makes our dispensers as vandal-resistant as they are easy-on-the-eye.

And they can even be a marketing opportunity. Just ask, and we'll be happy to custom-print dispensers with your logo, or other message, to make your washrooms a discreetly branded environment.

CASE STUDY COLLECTION


SOAP DISPENSERS TOILET TISSUE DISPENSERS PAPER TOWEL DISPSENSERS ACCESSORIES







THE AFFORDABLE WASHROOM COLLECTION



up to 30%.

FEATURED PRODUCTS





BC528W

BCI23

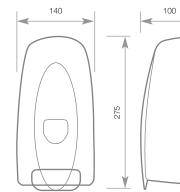
BC326W

COLLECTION CURATED BY GARTH NAPIER

The Excel range is striking in design yet simple in functionality and a janitor's dream as they're easy to refill. The foam system reduces water consumption by up to 20% while the hand dryer is fast and highly energy efficient. The toilet tissue dispenser is a no waste system and every sheet of every roll is used, which reduces paper waste by

The Excel range is perfect in smaller washrooms for the price conscious buyer when washrooms need to be functional, durable and long lasting. Excel products look professional, work time after time and are excellent value – at least that's what my customers say.

DOLPHIN EXCEL POUCH FOAM SOAP DISPENSER BC121 BCI23 DOLPHIN EXCEL POUCH LIQUID SOAP DISPENSER BCI24



275 мм	HEIGHT
140 MM	WIDTH
100 MM	PROJECTION

- > High quality, durable soap dispenser suitable for almost all applications
- Suitable for accessible washrooms if applicable >
- > Keyless dispenser



BC121 EXCEL POUCH FOAM SOAP DISPENSER

- Pouch capacity 1000ml foam soap Dolphin pouches only >
- Suitable for most types of foam > soap
- 0.4ml pump 2500 shots per cartridge >



DOLPHIN EXCEL REFILLABLE LIQUID SOAP DISPENSER





BC123 EXCEL REFILLABLE LIQUID SOAP DISPENSER

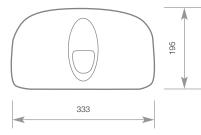
- 1000ml capacity >
- Refillable dispenser >
- Dispenses most antibacterial > soaps and alcohol gels with an alcohol content of less than 70%
- High quality disc pump –
 I.5ml per shot



BC124 EXCEL POUCH LIQUID SOAP DISPENSER

- Pouch capacity 1000ml liquid soap Dolphin pouches only >
- Dispenses most antibacterial soaps and alcohol gels with an alcohol content of less than > 70%
- High quality disc pump I.5ml per shot >

BC250W DOLPHIN EXCEL MICRO MINI JUMBO DISPENSER DOLPHIN EXCEL COREMATIC TOILET ROLL DISPENSER BC251W DOLPHIN EXCEL CORELESS TOILET ROLL DISPENSER **BC252W**



195 MM	HEIGHT
333 мм	WIDTH
159 MM	PROJECTION

- Lockable dispenser >
- > Zero-waste paper system - every sheet is used
- >



BC250W EXCEL MICRO MINI JUMBO DISPENSER

- > Dispenser holds two micro mini jumbo rolls or two 320 sheet toilet rolls
- > Maximum roll size 145mm diameter x 100mm wide
- Minimum Core diameter 40mm >
- > No-waste system every sheet is used





Next roll very easy to access by moving the paddle over once the first roll is completely used. This ensures that there is less chance of running out of paper in a busy environment.



BC251W EXCEL COREMATIC TOILET ROLL DISPENSER

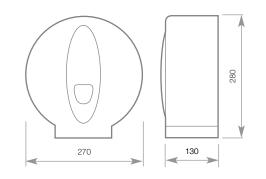
- > Dispenser holds two corematicstyle toilet rolls – fits most plasticcores
- > Maximum roll size 145 mm diameter x 100mm wide
- No-waste system every sheet > is used



BC252W EXCEL CORELESS TOILET ROLL DISPENSER

- > Dispenser holds two coreless toilet rolls
- > No core means no mess and no waste for the cleaners to clear up. These are normally a tightly wound roll which means that the user gets a lot more paper for the same size roll.
- > Maximum roll size 145 mm diameter x 100mm wide
- > No-waste system every sheet is used



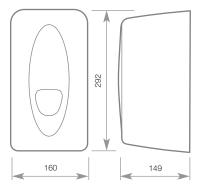


280 MM HEIGHT 270 MM WIDTH 130 MM PROJECTION

- > Lockable dispenser
- Dispenser holds one mini jumbo roll >
- Maximum roll size 240mm diameter (250m roll) >
- > Core diameter 2.25" or 3"

DOLPHIN EXCEL BULK PACK TOILET TISSUE DISPENSER BC4300W

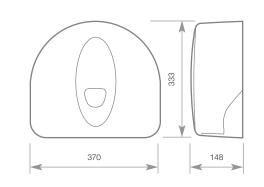




292 MM HEIGHT I 60 MM WIDTH 149 MM PROJECTION

- > Lockable dispenser
- Versatile aperture will dispense most bulk pack > , paper types
- Maximum toilet tissue size 120mm x 100mm >
- Suitable for accessible washrooms >
- Very economical paper usage >



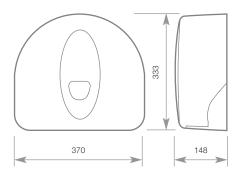


333 MM HEIGHT 370 MM WIDTH 148 MM PROJECTION

- > Lockable dispenser
- Dispenser holds one mini jumbo and one 'stub' roll >
- Maximum roll sizes mini jumbo roll 190mm >
- diameter > Maximum roll sizes – stub roll 130mm
- >
- Zero-waste paper system every sheet is used
- Next roll is automatically in use >
- Core diameter 2.25'' or 3'' >

BC327W DOLPHIN EXCEL JUMBO DISPENSER

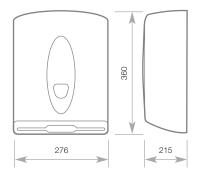




333 MM HEIGHT 370 MM WIDTH 148 MM PROJECTION

- > Lockable dispenser
- Dispenser holds one jumbo roll >
- Maximum roll size 310 mm diameter >
- Core diameter 2.25'' or 3'' >



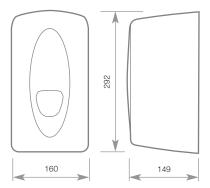


360 мм HEIGHT 276 мм WIDTH 125 мм PROJECTION

- > Lockable dispenser
- Versatile aperture will dispense most paper towel types
- > Maximum paper towel size 255mm x 120mm
- > Towel Capacity: 400 c-fold towels or 600 multifold towels
- > Suitable for accessible washrooms if applicable

BC8310W DOLPHIN EXCEL MINI CENTRE FEED DISPENSER



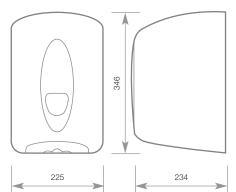


292 мм НЕІGHT 160 мм WIDTH 149 мм PROJECTION

- > Lockable dispenser
- > Suitable for industrial and kitchen applications
- > Maximum roll size 200mm high x 130mm diameter

BC8311W DOLPHIN EXCEL STANDARD CENTRE FEED DISPENSER





346 MM HEIGHT 225 MM WIDTH 234 MM PROJECTION

> Lockable dispenser

diameter

>

>

Maximum roll size – 230mm high and 220mm

stations, schools, kitchens etc.

Suitable for most industrial areas, garages, service



DOLPHIN PAPER TOWELS

Luxury hand towels >

- Case quantity of 3,000 >
- 2 ply embossed quality >



DOLPHIN LIQUID SOAP

- > 5 litre soap
- High quality soap >



DOLPHIN FOAM SOAP

- _____ > 5 litre soap
- > High quality soap



DOLPHIN LIQUID SOAP

- > **BCI2ILFS** Dolphin Luxury Foam Soap (6 x | litre)
- BCI2IAGS Dolphin Foam Sanitizer (4 × 1 litre) >
- BCI24-AB Dolphin Antibac Soap (6 x | litre) >
- **BC124-LS** Dolphin Luxury Pink Soap (6 x | litre) >
- BCI24-AG Dolphin Alcogel Soap (6 × 1 litre) >

Dolphin Solutions Ltd Southpoint, Compass Park, Junction Road Bodiam, TN32 5BS, United Kingdom T +44 (0) 1424 202 224 info@dolphinsolutions.co.uk dolphinsolutions.co.uk

© Dolphin Solutions Ltd

